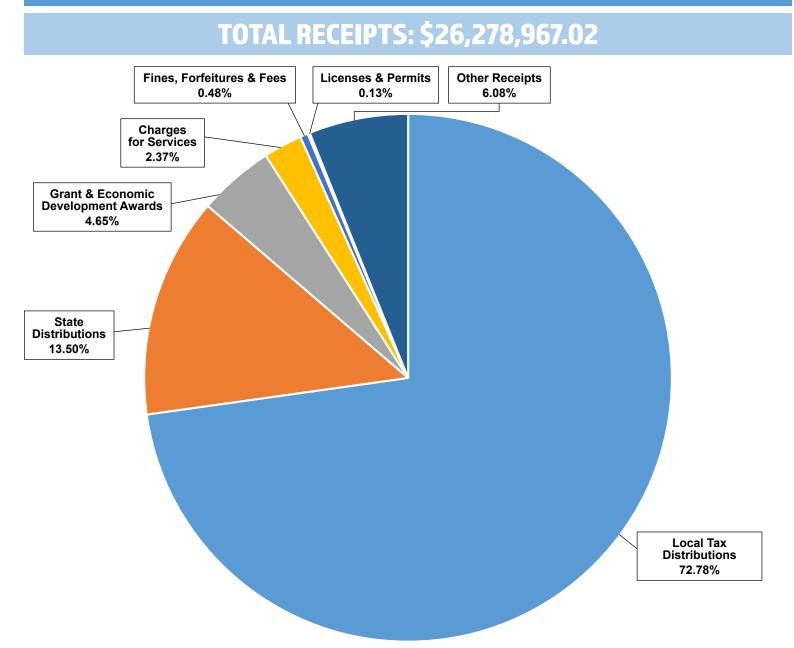
2023 RECEIPTS - CITY OF HUNTINGTON



Local Tax Distributions

- Property Taxes
- Local Income Tax Distribution

State Distributions

- Food and Beverage Tax
- Excise Tax Distribution
- Cigarette Tax Distribution
- Wheel/Vehicle/Aircraft/Motor Vehicle Highway Distribution
- Casino/Riverboat Distribution
- Police/Fire Pension Funds
- Indiana Opioid Settlement

Federal Distributions

- American Rescue Plan Act
- Federal Drug Siezure Receipts

Grants & Economic Development Awards

• Federal, State & Other Awards

Charges for Services

- Recycling Fees
- Trash Fees
- Fire Protection Contracts
- Airport Receipts
- Parks & Recreation Receipts

Fines, Forfeitures & Fees

- General Ordinance Violations
- General County Court Fines
 & Fees
- Cable Television Franchise Fees

Licenses & Permits

- Building & Other Permits
- Street & Curb Cut Permits

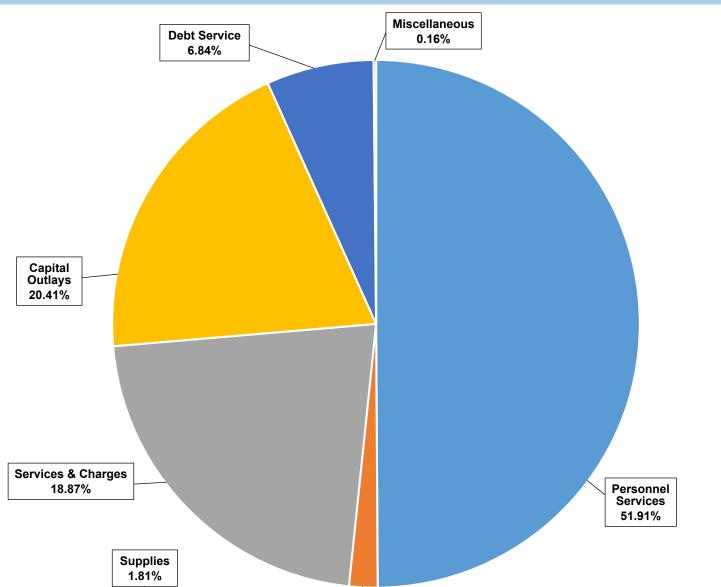
Other Receipts

- Earnings on Investments & Deposits
- · Donations & Gifts

Gateway.ifionline.org | The full receipts and disbursements reports reflect additional offsetting payroll withholdings and transfers between funds.

2023 DISBURSEMENTS - CITY OF HUNTINGTON

TOTAL DISBURSEMENTS: \$27,275,565.30



2023 Expenditures Per Capita: \$1,590.41 | 2023 Statewide Average: \$1,499.56 | 2023 Unit Rank: 170th of 528 Units Reporting

PERSONNEL SERVICES

- Salaries & Wages
- Employee Benefits
- Payroll Taxes
- Health Insurance Claim Fund

DEBT SERVICE

Payments on Bonds & Other Debt
 Principal/Interest

SERVICES & CHARGES

Professional Services

- Communication & Transportation
- Printing & Advertising
- Insurance
- Utility Services
- Maintenance & Repairs
- Rentals

SUPPLIES

- Office Supplies
- Operating Supplies
- Repair & Maintenance Supplies

- **CAPITAL OUTLAYS**
- Infrastructure (Roads, Sidewalks)
- Buildings
- Machinery, Equipment & Vehicles
- Construction & Land
- Airport Capital Fund

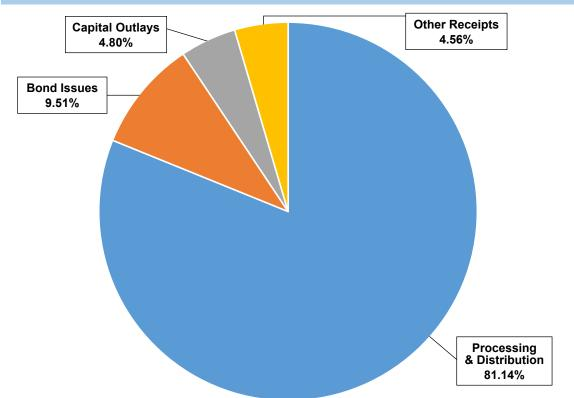
MISCELLANEOUS

- Local Law Enforcement Continuing Education Fund
- Fire Department Donations
- Other General Fund Expenditures

Gateway.ifionline.org | The full receipts and disbursements reports reflect additional offsetting payroll withholdings and transfers between funds.

2023 UTILITIES OPERATIONS

RECEIPTS: \$7,421,393,38



Utilities Processing & Distribution

- Metered or Measured Sales and Services
- Trash Fees
- Recycling Fees

Bond Issues

 2021 State Revolving Loan Fund Water Bond & Interest Earned

Capital Outlays

 Building & Other Improvements

Other Receipts

- Earnings on Investments and Deposits
- Customer Deposits

DISBURSEMENTS: \$6,456,019.87

Operations

- F&V Contract
- Trash/Recycling Collection Contracts
- Payroll
- Maintenance

Debt Service

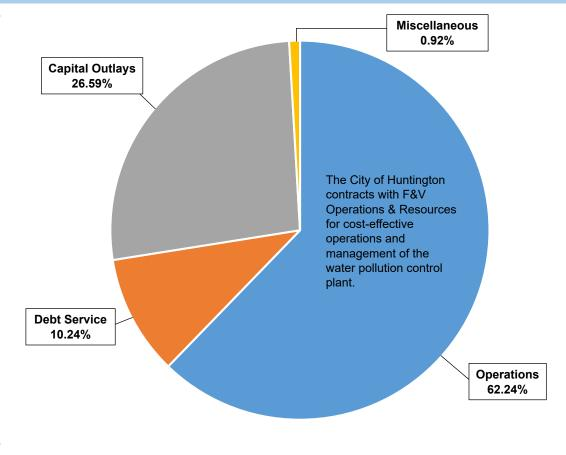
 2021 State Revolving Loan Fund - Water Bond & Interest Payments

Capital Outlays

- Infrastructure
- Maintenance and Repairs

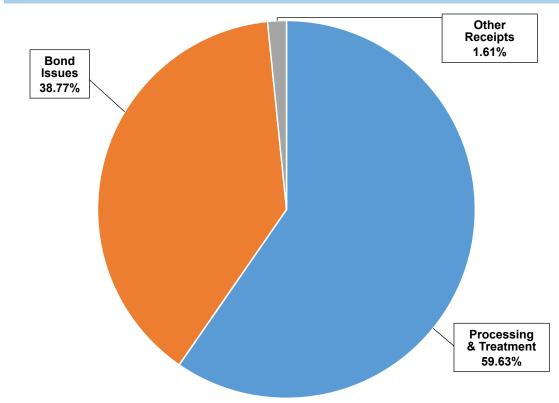
Miscellaneous

 Customer Deposit Refunds



2023 WASTEWATER OPERATIONS

RECEIPTS: \$25,677,950.63



Wastewater Processing & Treatment

- Sewage Fees
- Capital Fund Transfer

Bond Issues

- 2017 Sewer Bond Receipts
- 2022 State Revolving Fund Sewer Bond Revenue (Long-Term Control Plan)

Other Receipts

- Sewage Plant Bonds
 & Investments
- Earnings on
 Investments & Deposits

DISBURSEMENTS: \$23,697,744.76

Operations

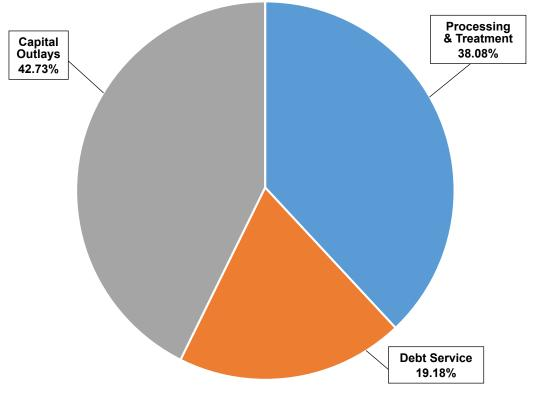
- F&V Water Pollution Control Plant Contract
- Payroll & Maintenance

Debt Service

- 2021 Sewer Long-Term Control Plan Bond Anticipation Note
- 2017 State Revolving Loan Fund Sewer Bond
- Sewage Plant Bond & Interest Payments

Capital Outlays

- Long-Term Control Plan
 Project Infrastructure
- Sewage Plant Capital Improvements



Gateway.ifionline.org