Huntington County Safe Routes to School Task Force

SAFE ROUTES TO SCHOOL PUBLIC MEETING

October 28th, 2010











SAFE ROUTES TO SCHOOL

TASK FORCE MEMBERS

Steering Committee

Rick Reed

Principal, Salamonie School

E.J. Carroll

HCCSC Resource Officer

Nicole Hahn

HCCSC Parent Representative

Doug Waldfogel

HCCSC Director of Transportation

Jason Woolard

Principal, Huntington Catholic School

Mark DuBois

Assistant Principal, Riverview Middle School

Huntington County Community School Corporations (HCCSC)

Tracey Shafer Superintendent

City of Huntington Engineering Department

Dave Schoeff
Director

Anthony Goodnight
Assistant Director

Huntington County Department of Community Development

Nate Schacht Director

Bryn Keplinger Assistant Director

Huntington County Highway Department

Troy Hostetler Superintendent



SAFE ROUTES TO SCHOOL PURPOSE

- Safe bicycling and walking to school
- Provide the opportunity for children to walk and bicycle to school
- Planning, development, and implementation of projects and activities





SAFE ROUTES TO SCHOOL DETAILS

- A 100% federal reimbursable grant
- Versatile to
 accommodate a variety
 of community issues
- Applies to Elementary and Middle Schools





SAFE ROUTES TO SCHOOL EXAMPLES OF INFRASTRUCTURE PROJECTS

- Sidewalk Improvements
 - New sidewalks
 - Widened sidewalk
 - Sidewalk gap closures
 - Curb ramps
- Pedestrian/Bicycle Crossing Improvements
 - New or upgraded traffic devices
 - Crosswalks
 - Pavement markings
 - Traffic signs
- On-Street Bicycle Facilities
 - New bike lanes
 - Turning lanes
 - Channelization

- Traffic Diversion Improvements
 - Reducing motor vehicle traffic adjacent to school facilities
- Pedestrian Facilities
 - New trails
- Traffic Calming Measures
 - Roadway median
 - Pedestrian refuges
 - Full and half-street closures
 - Speed humps
- Bicycle Parking Facilities
 - Bicycle racks
 - Bicycle lockers









SAFE ROUTES TO SCHOOL EXAMPLES OF NON-INFRASTRUCTURE ACTIVITIES

- > Plan Development
 - Master plan
 - School travel plan
- Encouragement Activities
 - Competitions among grades
 - Scheduled days for walking or biking
 - Mileage clubs
 - Walking school buses and bike trains
- Education Materials
 - Safe walking and bicycling pamphlets
 - Video materials
- Crossing Guard Training
 - Training sessions

- > Student Training
 - Pedestrian safety training
 - Safe biking techniques
- Traffic Enforcement Activities
 - Increase speed enforcement presence
 - Speed trailers
 - Monitoring of schools zones
 - Traffic calming measures
- > Equipment Purchases
 - Clothing and equipment for crossing guards
 - Portable in-road signs









SAFE ROUTES TO SCHOOL WHAT IS A MASTER PLAN?

Webster Dictionary definition:





"An action plan that will evaluate needs and propose a criteria to prioritize future Huntington County SRTS projects."

SAFE ROUTES TO SCHOOL PLAN ELEMENTS

- Education
- > Encouragement
- > Enforcement
- Engineering
- Evaluation



SAFE ROUTES TO SCHOOL PLAN ELEMENT: EDUCATION

- Teach children about the broad range of transportation choices
- Launch driver safety campaigns
- Includes parents, neighbors, and other drivers





SAFE ROUTES TO SCHOOL PLAN ELEMENT: ENCOURAGEMENT

- Implement specific events and activities
- Walk to school events
- Competition among grades
- Walking school buses and bike trains






SAFE ROUTES TO SCHOOL PLAN ELEMENT: ENFORCEMENT

- Partnering with local law enforcement
- Increases driver awareness
- Improves driver behavior
- Initiates community enforcement



SAFE ROUTES TO SCHOOL PLAN ELEMENT: ENGINEERING

- Evaluate existing conditions
- Create operational and physical improvements
- Establish, safer crossings, walkways, trails and bikeways
- Create safer conditions for pedestrians



SAFE ROUTES TO SCHOOL PLAN ELEMENT: EVALUATION

- Is the program making a difference?
- Monitors and documents outcomes and trends through the collection of data



SAFE ROUTES TO SCHOOL MASTER PLAN

- Andrews Elementary School
- Crestview Middle School
- Flint Springs Elementary School
- Horace Mann Elementary School
- Huntington Catholic School
- Lancaster Elementary School
- Lincoln Elementary School
- Northwest Elementary School
- Riverview Middle School
- Roanoke Elementary School
- Salamonie School



CRESTVIEW MIDDLE SCHOOL

- School Wellness Program Fitness Fridays
- Perceived obstacles for implementing a safe environment for walking or bicycling:
 - Lack of sidewalks at CR 500 N and Stults Road
 - Insufficient lighting
 - Difficult crossings
- Typical mode of arrival and departure from school (per surveys)
 - 4% Bike or Walk
 - 20% Family Vehicle / Carpool
 - 76% School Bus







FLINT SPRINGS ELEMENTARY SCHOOL

- School Wellness Program Exercise through PE Department
- Perceived obstacles for implementing a safe environment for walking or bicycling:
 - Isolated location
 - High speeds along nearby roadways (CR 100 W and Tipton Street)
- Typical mode of arrival and departure from school (per surveys)
 - 0% Bike or Walk
 - 15% Family Vehicle / Carpool
 - 85% School Bus







<u>LANCASTER</u> <u>ELEMENTARY SCHOOL</u>

- School Wellness Program Students walk around the perimeter of the campus
- Perceived obstacles for implementing a safe environment for walking or bicycling:
 - Lack of sidewalks at CR 300 W and CR 300 S
 - Rural location
- Typical mode of arrival and departure from school (per surveys)
 - 0% Bike or Walk
 - 9% Family Vehicle / Carpool
 - 91% School Bus



ROANOKE ELEMENTARY SCHOOL

- School Wellness Program Healthy walking programs
- Perceived obstacles for implementing a safe environment for walking or bicycling:
 - Maintenance of public sidewalks during the winter time
 - High speeds on Vine Street
- Typical mode of arrival and departure from school (per surveys)
 - 0% Bike
 - 12% Walk
 - 16% Family Vehicle / Carpool
 - 72% School Bus



SALAMONIE SCHOOL

- Existing unimproved walking trail
- School Wellness Program Morning Mile
- Perceived obstacles for implementing a safe environment for walking or bicycling:
 - Rural location
 - No sidewalks
 - Maintaining/Monitoring existing trail
- Typical mode of arrival and departure from school (per surveys)
 - 1% Walk or Bike
 - 16% Family Vehicle / Carpool
 - 83% School Bus



ANDREWS ELEMENTARY SCHOOL

A.C.E.S. Program – Andrews
 Cardinals Exercising Simultaneously


 School Wellness Program – Fitness Challenge and Healthy Snacks Program

- Perceived obstacles for implementing a safe environment for walking or bicycling:
 - Inadequate sidewalks on Jefferson Street and McKeever Streets
 - No crosswalks or crossing guards
 - No bike racks
- Typical mode of arrival and departure from school (per surveys)
 - 0% Bike
 - 4% Walk
 - 23% Family Vehicle / Carpool
 - 73% School Bus



HORACE MANN ELEMENTARY SCHOOL

- School Wellness Program Centered around PE Department and teacher discretion
- Vehicle congestion is a serious issue during dismissal
- Perceived obstacles for implementing a safe environment for walking or bicycling:
 - No sidewalks on Etna Avenue or Waterworks Road
 - No crosswalks or crossing guards
 - Excessive speeds on nearby streets
 - Sight distance on NB Etna Avenue
- Typical mode of arrival and departure from school (per surveys)
 - 1% Bike or Walk
 - 21% Family Vehicle / Carpool
 - 78% School Bus



HUNTINGTON CATHOLIC SCHOOL

- School Wellness Plan Pedometers and Jump Rope for Heart
- Students/staff regularly walk between elementary and middle schools
- Perceived obstacles for implementing a safe environment for walking or bicycling:
 - Inadequate street lighting (Daylight Savings Time issues)
 - Few marked crosswalks
 - Inconsistent ADA sidewalk ramp availability
- Typical mode of arrival and departure from school (per surveys)
 - 6% Bike
 - 13% Walk
 - 20% School Bus
 - 61% Family Vehicle / Carpool



LINCOLN ELEMENTARY SCHOOL

- School Wellness Plan
 - Walking program during recess with Abraham Lincoln connection
 - In-school walking program for early arrivals and bus users (modeled after A.C.E.S.)
- Perceived obstacles for implementing a safe environment for walking or bicycling:
 - "Remote" location of school
 - No sidewalks on streets
 - No crosswalks or crossing guards
 - Excessive speeds on Broadway Avenue and Taylor Street
- Typical mode of arrival and departure from school (per surveys)
 - 0% Walk or Bike
 - 16% Family Vehicle / Carpool
 - 84% School Bus







NORTHWEST ELEMENTARY SCHOOL

- School Wellness Program –
 Partnership with Huntington
 University Kid-Fit Program
- Campus has an outdoor lab
 - Under-utilized due to outdated equipment and lack of volunteer maintenance
- Perceived obstacles for implementing a safe environment for walking or bicycling:
 - Rural location of school
 - No sidewalks on county roads
 - Excessive speeds on CR 800 N
- Typical mode of arrival and departure from school (per surveys)
 - 0% Walk or Bike
 - 18% Family Vehicle / Carpool
 - 82% School Bus




RIVERVIEW MIDDLE SCHOOL

- School Wellness Program Life Fitness Approach
- Campus has an outdoor lab/walking Trail
 - Maintained and recently expanded
- Perceived obstacles for implementing a safe environment for walking or bicycling:
 - No sidewalks, crosswalks, or crossing guards
 - Excessive speeds on nearby streets
 - Inadequate street lighting (Daylight Savings Time issues)
- Typical mode of arrival and departure from school (per surveys)
 - 0% Walk or Bike
 - 19% Family Vehicle / Carpool
 - 81% School Bus



SAFE ROUTES TO SCHOOL MASTER PLAN PROCESS TO DATE

- Task force created
- Application submitted to Indiana Department of Transportation (INDOT) Safe Routes to School (SRTS) Advisory Committee
- INDOT/SRTS Committee awards funds
- Task force either develops Master Plan or selects/hires consultant to assist
- Parent/School surveys and site assessments





SAFE ROUTES TO SCHOOL NEXT STEPS

- Continue to prepare Master Plan:
 - The Master Plan will evaluate needs for each school based on:
 - Information collected to date
 - Public Meetings
 - The Master Plan will propose criteria for the Huntington County SRTS Task Force to evaluate the needs for prioritization of future projects
 - The Master Plan will present potential future projects and identify the top five (5) priority projects
- Huntington County SRTS Task Force submits future SRTS applications for the projects



SAFE ROUTES TO SCHOOL

INFORMATIONAL WEBSITES

- National Center for Safe Routes to School: http://www.saferoutesinfo.org
- Indiana Safe Routes to School Program:
 http://saferoutes.in.gov
- Federal Highway Administration Safe Routes to School Program:

- http://safety.fhwa.dot.gov/saferoutes
- Walk to School Day:
 http://www.walktoschool.org
- Health by Design:
 http://www.healthbydesignonline.org

SAFE ROUTES TO SCHOOL PUBLIC MEETING

Thank you for attending tonight











SAFE ROUTES TO SCHOOL PUBLIC MEETING

Questions/Comments









